

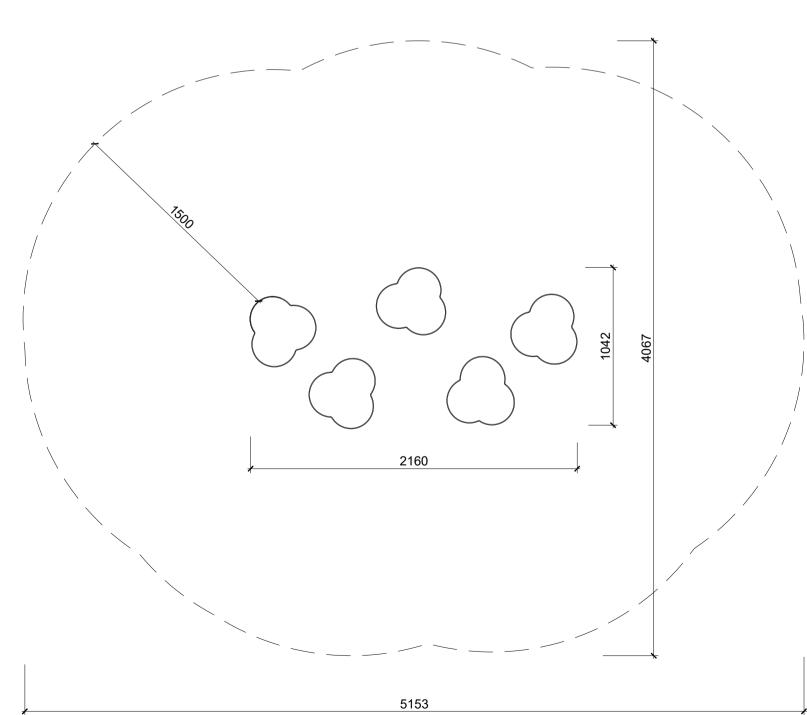


O1 TYPICAL DETAIL: THE BALANCE POSTS WITH ROPE OR SIMILAR APPROVED SCALE: 1:25 @A1

O2 TYPICAL DETAIL: WOODEN SPRING OR SIMILAR APPROVED

SCALE: 1:25 @A1

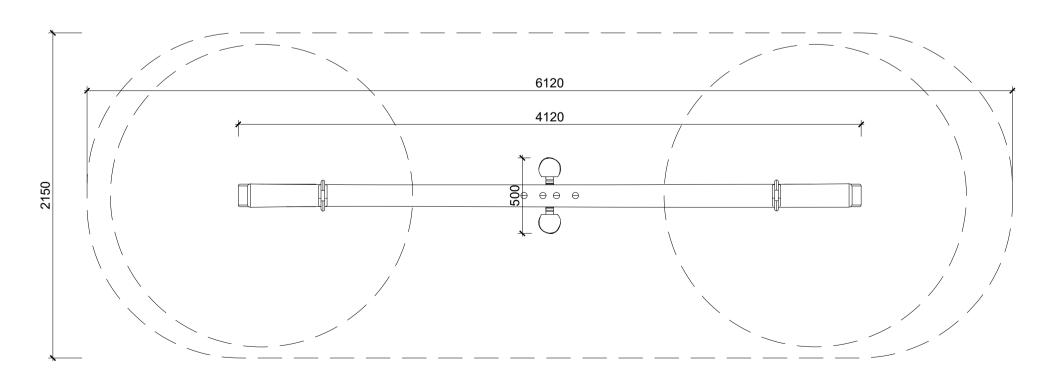




TYPICAL DETAIL: WATERLILIES BALANCE POSTS OR SIMILAR APPROVED

SCALE: 1:25 @A1






O4 TYPICAL DETAIL: ENTRY SEESAW, 2 PERSONS OR SIMILAR APPROVED SCALE: 1:25 @A1

NOTE
ALL DIMENSIONS TO BE CHECKED ON SITE
NO DIMENSIONS TO BE SCALED FROM THIS DRAWING
THIS DRAWING IS TO BE READ IN CONJUNCTION WITH
RELEVANT CONSULTANTS DRAWINGS
NO PART OF THIS DOCUMENT MAY BE RE-PRODUCED OR
TRANSMITTED IN ANY FORM OR STORED IN ANY RETRIEVAL
SYSTEM OF ANY NATURE WITHOUT THE WRITTEN PERMISSION
OF THE LANDSCAPE ARCHITECT AS COPYRIGHT HOLDER EXCEPT
AS AGREED FOR USE ON THE PROJECT FOR WHICH THE
DOCUMENT WAS ORIGINALLY ISSUED

APPLICANT: LISCOVE LIMITED

ARCHITECTS: MCORM ARCHITECTS



REVISIONS:

Job No.	30A6A	Drawn By	AC, BA, RM
Dwg No.	L1-904_2	Checked By	JM
Scale	INDICATED@A1	Date	2024

JOB DESCRIPTION

Site KILTERNAN

Project KILTERNAN VILLAGE LRD

le HARD LANDSCAPE DETAILS
- ELEMENTS & FURNITURE - SHEET 2 OF 5

